

SMO-KING OVENS

Australia's smoke oven manufacturer supplying the world

MODEL 2350 SMOKE OVEN

Microprocessor controlled Smokehouse

The Smo-King Ovens model 2350 Smoke Oven is a purpose-designed true trolley loaded smoke oven which provides easy loading and unloading of the trolley. The perfect choice of smoke ovens for high value-added specialty products!

Capacity up to approximately 340Kg of heavy meat cuts.

Air circulation is provided by a two speed fan powered by a 2.2kW motor which passes air over the heating elements for fast heat up, efficient drying and long element life.

Internal and external cabinet constructed from Grade 304 stainless steel.

Air inlet and outlet vent dampers provide airflow control for drying, smoking and cooking. Temperature range to 160° C with a 200° C option for baking and roasting.



Programmable food core temperature probe for food safety without overcooking.

Smoke generator built into the oven door provides dense smoke, control and safety.

Stainless steel trolley with 24 smoke sticks included.

Stores up to 100 user-set drying/smoking/cooking programs.

User controlled cooking and steam generation maximises product yield and reduces cooking time.

Automatic product showering.

Built-in cleaning assistance system.

Outside Dimensions: Width: 1230mm Depth: 1290mm Height: 2185m

Able to be programmed for a delayed start to take advantages of off peak power tariffs.

Meat Capacity: 340kg Loading Method: Trolley Operating Temperature: 160 / 200 C Low temp 160° Model: 3 Phase, 21kW, 32A High temp 200° Model: 3 Phase, 28kW 50A

S m o - K i n g O v e n s T e l : + 6 1 2 9 6 4 8 8 0 4 8

Email: ovens@smo-kingovens.com Web: www.smo-kingovens.com.au





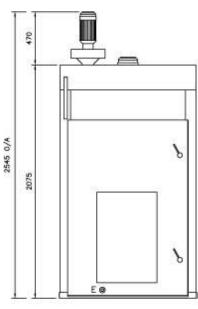


SMO-KING OVENS

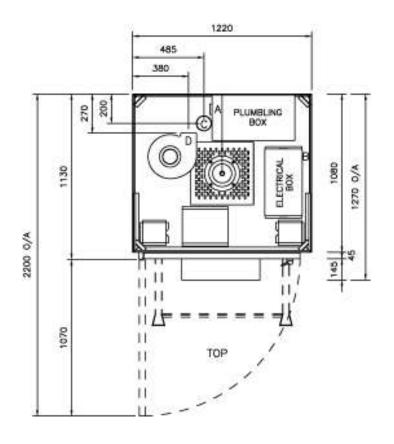
Australia's smoke oven manufacturer supplying the world

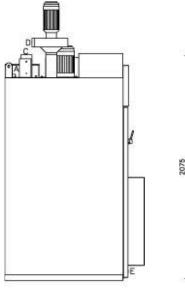
MODEL 2350 SMOKE OVEN

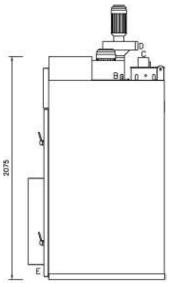
Microprocessor controlled Smokehouse











Services Requirements	
A	Cold water supply
8	3 phase 5 wire socket 415V 20.6 kW
C	Fresh oir inlet
D	Exhaust air outlet
E	Drain hole on oven door — recommend floor waste or grating in front of oven door

LEFT SIDE RIGHT SIDE